# STATISTICAL AUDIT

# OKLAHOMA HORSE RACING COMMISSION STATISTICAL REPORT OF OPERATIONS THOROUGHBRED RACE MEETING

August 10, 2012 through December 9, 2012





Oklahoma State Auditor & Inspector Gary A. Jones, CPA, CFE OKLAHOMA HORSE RACING COMMISSION STATISTICAL REPORT OF OPERATIONS REMINGTON PARK – THOROUGHBRED RACE MEETING AUGUST 10, 2012 THROUGH DECEMBER 9, 2012

This publication, issued by the Oklahoma State Auditor and Inspector's Office as authorized by 74 O.S. § 212, has not been printed, but is available on the agency's website (<u>www.sai.ok.gov</u>) and in the Oklahoma Department of Libraries Publications Clearinghouse Digital Collection, pursuant to 74 O.S. § 3105.B.



# **Oklahoma State Auditor & Inspector**

2300 N. Lincoln Blvd. • State Capitol, Room 100 • Oklahoma City, OK 73105 • Phone: 405.521.3495 • Fax: 405.521.3426

January 24, 2013

#### TO THE MEMBERS OF THE OKLAHOMA HORSE RACING COMMISSION

Transmitted herewith is the Statistical Report of Operations for Remington Park – Thoroughbred Race Meeting August 10, 2012 through December 9, 2012.

The goal of the State Auditor and Inspector is to promote accountability and fiscal integrity in the state and local government. Maintaining our independence as we provide this service to the taxpayers of Oklahoma is of the utmost importance.

We wish to take this opportunity to express our appreciation for the assistance and cooperation extended to our office during our engagement.

Sincerely,

Sany after

GARY A. JONES, CPA, CFE OKLAHOMA STATE AUDITOR & INSPECTOR

#### OKLAHOMA HORSE RACING COMMISSION STATISTICAL REPORT OF OPERATIONS WILL ROGERS DOWNS – THOROUGHBRED RACE MEETING AUGUST 10, 2012 THROUGH DECEMBER 9, 2012

### TABLE OF CONTENTS

PAGE
STATE AUDITOR AND INSPECTOR LETTERii
INTRODUCTORY COMMENTSiii
DISTRIBUTION SUMMARY OF NET WAGERED
DISTRIBUTION SUMMARY OF NET WAGERED - LIVE DAYS
DISTRIBUTION SUMMARY OF NET WAGERED - SIMULCAST DAYS4
DISTRIBUTION SUMMARY OF NET WAGERED - GUEST FACILITIES
NET WAGERED BY POOL
NET WAGERED BY BREED7
NUMBER OF RACES BY BREED
OTHER STATISTICAL INFORMATION9
PRIOR YEAR COMPARISON OF DISTRIBUTION SUMMARY OF NET WAGERED
PRIOR YEAR COMPARISON OF NET WAGERED BY POOL11
PRIOR YEAR COMPARISON OF NET WAGERED BY BREED12
PRIOR YEAR COMPARISON OF NUMBER OF RACES BY BREED13
PRIOR YEAR COMPARISON OF OTHER STATISTICAL INFORMATION14
<b>ENDNOTES</b> 15
Appendix



# **Oklahoma State Auditor & Inspector**

2300 N. Lincoln Blvd. • State Capitol, Room 100 • Oklahoma City, OK 73105 • Phone: 405.521.3495 • Fax: 405.521.3426

#### TO THE MEMBERS OF THE OKLAHOMA HORSE RACING COMMISSION

We compiled the information presented in this report from the statistical data obtained from the American Tote Company located at Remington Park during the Thoroughbred Race Meeting for August 10, 2012 through December 9, 2012.

We were not engaged to perform an audit in accordance with generally accepted auditing standards, the objective of which would be the expression of an opinion on specified elements or accounts. Accordingly, we do not express such an opinion. This report relates only to the procedures specified above and does not extend to any financial statements of the racetracks taken as a whole.

In planning and performing these procedures, we considered the internal control structure of the pari-mutuel departments; however, our procedures were substantially less in scope than the procedures we would have applied if we had been engaged to express an opinion on the internal control. Accordingly, we do not express an opinion on their internal control structure.

Sincerely,

Sany afto

GARY A. JONES, CPA, CFE OKLAHOMA STATE AUDITOR & INSPECTOR

January 24, 2013

# INTRODUCTORY COMMENTS

Statistical data and information contained herein are for presentation purposes only. Summations may differ due to rounding.

Statistical data compiled for this report is presented as a summary of wagers (handle), distribution of fees, commissions, and purses for each race meeting by association or fair. This compilation of statistical data does not purport to replace any association or independent auditor's end-of-meet conclusions.

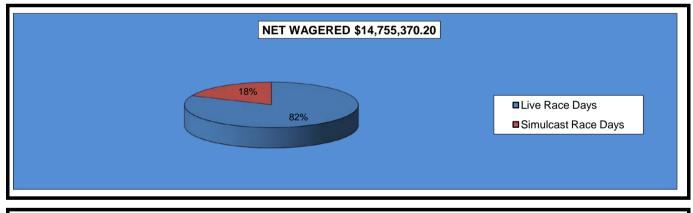
Data contained in this report was compiled from the American Tote Company located at Remington Park.

Reference notes behind titles (See Note) indicate clarifying data in the Endnotes of this report.

A glossary of report terms, titles, and headings can be found in the Appendix.

#### OKLAHOMA HORSE RACING COMMISSION STATISTICAL REPORT OF OPERATIONS REMINGTON PARK THOROUGHBRED RACE MEET DISTRIBUTION SUMMARY OF NET WAGERED AUGUST 10, 2012 THROUGH DECEMBER 9, 2012

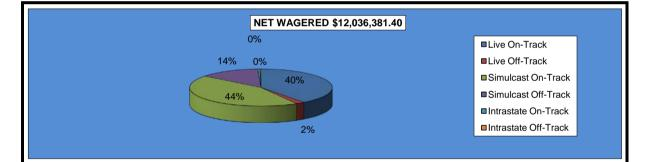
	Live Days	Simulcast Days	Total	Guest Facilities (See Note 1)	Grand Total
NET WAGERED	\$12,036,381.40	\$2,718,988.80	\$14,755,370.20	\$41,715,564.89	\$56,470,935.09
COMMISSIONS:					
Licensee	1,046,607.16	208,012.09	1,254,619.25	844,865.16	2,099,484.41
Purses	906,339.60	208,083.68	1,114,423.28	513,054.11	1,627,477.39
Host Track	313,029.45	107,824.33	420,853.78	0.00	420,853.78
State Tax	240,727.64	54,379.77	295,107.41	129,826.00	424,933.41
County Tax (See Note 4)	8,586.35	3,328.27	11,914.63	0.00	11,914.63
City Tax (See Note 4)	8,586.35	3,328.27	11,914.63	0.00	11,914.63
State Auditor	7,184.76	2,697.69	9,882.45	0.00	9,882.45
Breeding Development Fund					
Special Account (B.D.F.S.A.)	13,969.44	70.65	14,040.09	20,603.43	34,643.52
OTHERS:					
Breakage	55,481.62	8,788.12	64.269.74	0.00	64.269.74
Unclaimed Tickets (See Note 3)	0.00	0.00	0.00	0.00	0.00
	0.00	0.00	0.00	0.00	0.00
TOTAL COMMISSIONS					
AND OTHERS:	\$2,600,512.38	\$596,512.88	\$3,197,025.26	\$1,508,348.70	\$4,705,373.96
NET PAID TO THE PUBLIC	\$9,435,869.02	\$2,122,475.92	\$11,558,344.94		

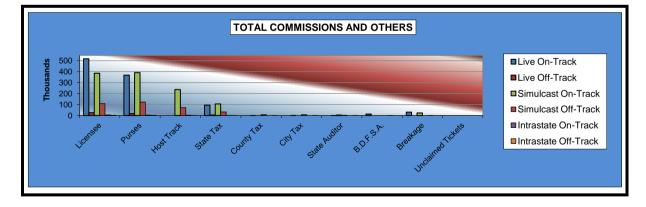


TOTAL COMMISSIONS AND OTHERS

#### OKLAHOMA HORSE RACING COMMISSION STATISTICAL REPORT OF OPERATIONS REMINGTON PARK THOROUGHBRED RACE MEET DISTRIBUTION SUMMARY OF NET WAGERED-LIVE DAYS AUGUST 10, 2012 THROUGH DECEMBER 9, 2012

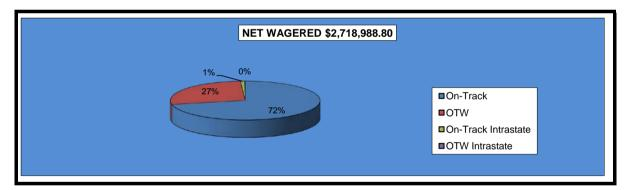
			Live Da	ays			
	Live	9	Simu	lcast	Intras	state	Grand
	On-Track	ΟΤΨ	On-Track	ОТѠ	On-Track	OTW	Total
NET WAGERED	\$4,785,348.90	\$236,031.40	\$5,276,679.80	\$1,646,371.90	\$66,273.00	\$25,676.40	\$12,036,381.40
COMMISSIONS:							
Licensee	517,835.14	27,096.80	385,875.03	108,020.55	5,897.66	1,881.98	1,046,607.16
Purses	367,696.89	17,702.35	391,151.72	123,409.08	4,453.83	1,925.73	906,339.60
Host Track	0.00	0.00	237,329.10	72,022.38	2,650.91	1,027.06	313,029.45
State Tax	95,706.98	4,720.63	105,533.60	32,927.44	1,325.46	513.53	240,727.64
County Tax	0.00	1,062.14	0.00	7,408.67	0.00	115.54	8,586.35
City Tax	0.00	1,062.14	0.00	7,408.67	0.00	115.54	8,586.35
State Auditor	0.00	236.03	5,276.68	1,646.37	0.00	25.68	7,184.76
Breeding Development Fund							
Special Account (B.D.F.S.A.)	13,758.56	0.00	0.00	0.00	210.88	0.00	13,969.44
OTHERS:							
Breakage	31,293.14	0.00	23,887.37	0.00	301.11	0.00	55,481.62
Unclaimed Tickets	0.00	0.00	0.00	0.00	0.00	0.00	0.00
TOTAL COMMISSIONS							
AND OTHERS:	\$1,026,290.71	\$51,880.09	\$1,149,053.50	\$352,843.16	\$14,839.85	\$5,605.07	\$2,600,512.38
NET PAID TO THE PUBLIC	\$3,759,058.19	\$184,151.31	\$4,127,626.30	\$1,293,528.74	\$51,433.15	\$20,071.33	\$9,435,869.02

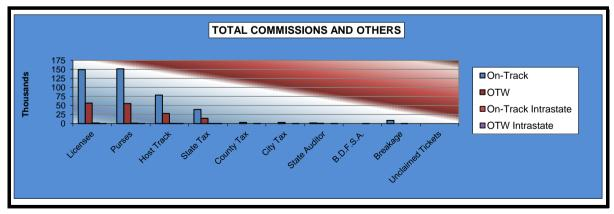




#### OKLAHOMA HORSE RACING COMMISSION STATISTICAL REPORT OF OPERATIONS REMINGTON PARK THOROUGHBRED RACE MEET DISTRIBUTION SUMMARY OF NET WAGERED-SIMULCAST DAYS AUGUST 10, 2012 THROUGH DECEMBER 9, 2012

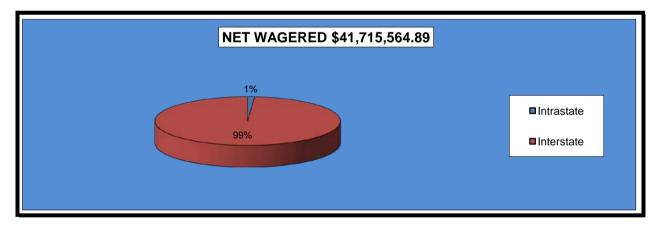
		Simulcas	t Days		
	Simulca	st	Intrasta	ate	Grand
	On-Track	OTW	On-Track	OTW	Total
NET WAGERED	\$1,958,066.90	\$735,968.60	\$21,305.60	\$3,647.70	\$2,718,988.80
COMMISSIONS:					
Licensee	149,231.33	56,605.63	1,889.08	286.05	208,012.09
Purses	151,189.50	55,197.70	1,422.90	273.58	208,083.68
Host Track	78,898.77	27,927.43	852.22	145.91	107,824.33
State Tax	39,161.34	14,719.37	426.11	72.95	54,379.77
County Tax	0.00	3,311.86	0.00	16.41	3,328.27
City Tax	0.00	3,311.86	0.00	16.41	3,328.27
State Auditor	1,958.07	735.97	0.00	3.65	2,697.69
Breeding Development Fund					
Special Account (B.D.F.S.A.)	0.00	0.00	70.65	0.00	70.65
OTHERS:					
Breakage	8,717.35	0.00	70.77	0.00	8,788.12
Unclaimed Tickets	0.00	0.00	0.00	0.00	0.00
TOTAL COMMISSIONS					
AND OTHERS:	\$429,156.36	\$161,809.82	\$4,731.74	\$814.97	\$596,512.88
NET PAID TO THE PUBLIC	\$1,528,910.54	\$574,158.78	\$16,573.86	\$2,832.73	\$2,122,475.92

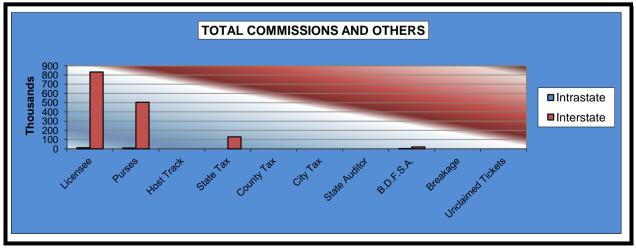




#### OKLAHOMA HORSE RACING COMMISSION STATISTICAL REPORT OF OPERATIONS REMINGTON PARK THOROUGHBRED RACE MEET DISTRIBUTION SUMMARY OF NET WAGERED-GUEST FACILITIES AUGUST 10, 2012 THROUGH DECEMBER 9, 2012

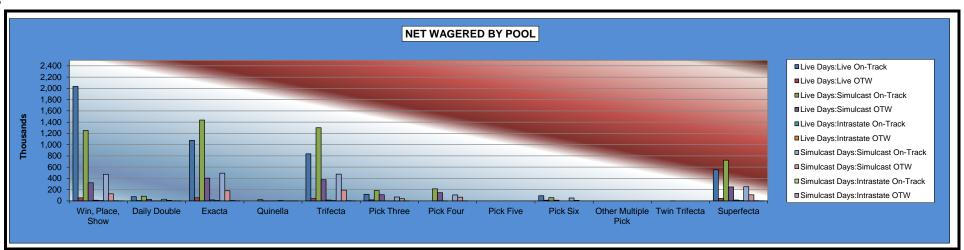
	Guest Fa (See N		Grand
	Intrastate	Interstate	Total
NET WAGERED	\$495,884.80	\$41,219,680.09	\$41,715,564.89
COMMISSIONS:			
Licensee	11,306.84	833,558.32	844,865.16
Purses	8,187.00	504,867.11	513,054.11
Host Track	0.00	0.00	0.00
State Tax	0.00	129,826.00	129,826.00
County Tax	0.00	0.00	0.00
City Tax	0.00	0.00	0.00
State Auditor	0.00	0.00	0.00
Breeding Development Fund			
Special Account (B.D.F.S.A.)	341.38	20,262.05	20,603.43
OTHERS:			
Breakage	0.00	0.00	0.00
Unclaimed Tickets	0.00	0.00	0.00
TOTAL COMMISSIONS			
AND OTHERS:	\$19,835.22	\$1,488,513.48	\$1,508,348.70





#### OKLAHOMA HORSE RACING COMMISSION STATISTICAL REPORT OF OPERATIONS REMINGTON PARK THOROUGHBRED RACE MEET NET WAGERED BY POOL AUGUST 10, 2012 THROUGH DECEMBER 9, 2012

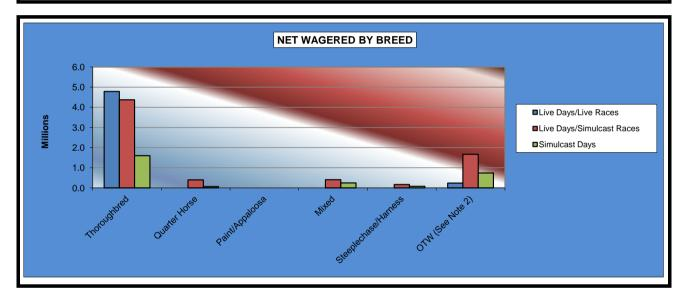
			Live Da	ays				Simulcas	t Days				
	Live Ra	aces	Simulcas	st Races	Intras	tate	Simulcast	Races	Intrasta	ate	Tota	al	Grand
	On-Track	OTW	On-Track	OTW	On-Track	OTW	On-Track	OTW	On-Track	OTW	On-Track	OTW	Total
Win, Place, Show	\$2,033,636.00	\$56,278.00	\$1,252,388.00	\$321,392.00	\$12,584.00	\$5,802.00	\$473,489.00	\$127,307.00	\$3,753.00	\$317.00	\$3,775,850.00	\$511,096.00	\$4,286,946.00
Daily Double	74,355.00	7,280.00	83,371.00	25,861.00	747.00	50.00	31,113.00	10,354.00	174.00	18.00	189,760.00	43,563.00	233,323.00
Exacta	1,076,859.00	55,012.00	1,436,333.00	403,744.00	17,968.00	6,348.00	493,527.00	181,527.00	6,503.00	1,325.00	3,031,190.00	647,956.00	3,679,146.00
Quinella	0.00	0.00	21,969.00	2,198.00	2,195.00	589.00	5,823.00	917.00	988.00	34.00	30,975.00	3,738.00	34,713.00
Trifecta	837,203.00	40,949.00	1,301,258.90	375,301.80	16,305.00	5,650.00	475,358.50	192,307.00	4,468.00	875.00	2,634,593.40	615,082.80	3,249,676.20
Pick Three	118,024.00	18,690.00	184,188.80	110,559.80	295.00	80.00	68,635.00	37,843.90	174.00	0.00	371,316.80	167,173.70	538,490.50
Pick Four	0.00	0.00	215,652.70	145,401.00	130.00	0.00	106,935.20	66,955.20	102.00	0.00	322,819.90	212,356.20	535,176.10
Pick Five	0.00	0.00	0.00	0.00	0.00	0.00	0.00	0.00	0.00	0.00	0.00	0.00	0.00
Pick Six	93,042.00	14,119.00	57,513.80	14,083.80	0.00	0.00	51,758.40	10,224.60	0.00	0.00	202,314.20	38,427.40	240,741.60
Other Multiple Pick	0.00	0.00	0.00	0.00	0.00	0.00	0.00	0.00	0.00	0.00	0.00	0.00	0.00
Twin Trifecta	0.00	0.00	0.00	319.00	0.00	0.00	0.00	0.00	0.00	0.00	0.00	319.00	319.00
Superfecta	552,229.90	43,703.40	724,004.60	247,511.50	16,049.00	7,157.40	251,427.80	108,532.90	5,143.60	1,078.70	1,548,854.90	407,983.90	1,956,838.80
NET WAGERED	\$4,785,348.90	\$236,031.40	\$5,276,679.80	\$1,646,371.90	\$66,273.00	\$25,676.40	\$1,958,066.90	\$735,968.60	\$21,305.60	\$3,647.70	\$12,107,674.20	\$2,647,696.00	\$14,755,370.20



င့်

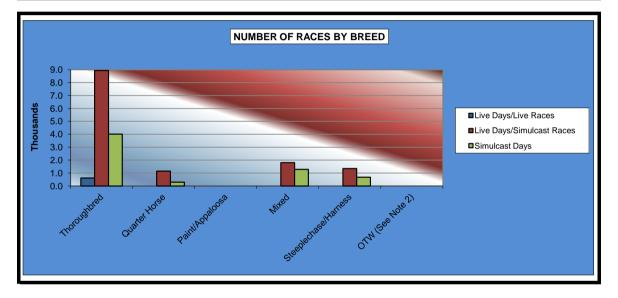
#### OKLAHOMA HORSE RACING COMMISSION STATISTICAL REPORT OF OPERATIONS REMINGTON PARK THOROUGHBRED RACE MEET NET WAGERED BY BREED AUGUST 10, 2012 THROUGH DECEMBER 9, 2012

	Live Da	ays		Total	Total	
	Live Races	Simulcast Races	Simulcast Days	Live Races	Simulcast Races	Grand Total
Thoroughbred	\$4,785,348.90	\$4,370,226.00	\$1,596,161.10	\$4,785,348.90	\$5,966,387.10	\$10,751,736.00
Quarter Horse	0.00	400,025.90	61,473.90	0.00	461,499.80	461,499.80
Paint/Appaloosa	0.00	0.00	0.00	0.00	0.00	0.00
Mixed	0.00	405,156.90	244,472.80	0.00	649,629.70	649,629.70
Steeplechase/Harness	0.00	168,462.90	77,264.70	0.00	245,727.60	245,727.60
OTW (See Note 2)	236,031.40	1,671,129.40	739,616.30	236,031.40	2,410,745.70	2,646,777.10
NET WAGERED	\$5,021,380.30	\$7,015,001.10	\$2,718,988.80	\$5,021,380.30	\$9,733,989.90	\$14,755,370.20



#### OKLAHOMA HORSE RACING COMMISSION STATISTICAL REPORT OF OPERATIONS REMINGTON PARK THOROUGHBRED RACE MEET NUMBER OF RACES BY BREED AUGUST 10, 2012 THROUGH DECEMBER 9, 2012

	Live Days Live Simulcast Races Races		Simulcast Days	Total Live Races	Total Simulcast Races	Grand Total
Thoroughbred	615	8,929	4,015	615	12,944	13,559
Quarter Horse	0	1,149	300	0	1,449	1,449
Paint/Appaloosa	0	0	0	0	0	0
Mixed	0	1,810	1,286	0	3,096	3,096
Steeplechase/Harness	0	1,348	678	0	2,026	2,026
OTW (See Note 2)	0	0	0	0	0	0
Number of Races	615	13,236	6,279	615	19,515	20,130

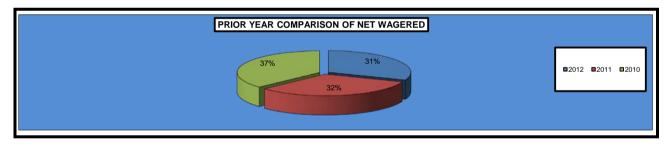


#### OKLAHOMA HORSE RACING COMMISSION STATISTICAL REPORT OF OPERATIONS REMINGTON PARK THOROUGHBRED RACE MEET OTHER STATISTICAL INFORMATION AUGUST 10, 2012 THROUGH DECEMBER 9, 2012

	Live Days (See Note 5 )	Simulcast Days (See Note 5)	Race Meeting Totals/Averages
Net Wagered	\$12,036,381.40	\$2,718,988.80	\$14,755,370.20
Number of Race Days	65	55	120
Average Daily Handle	185,175.10	49,436.16	122,961.42
LIVE RACES Average Wagered Per Race:			
Thoroughbred	7,781.06	0.00	7,781.06
Quarter Horse	0.00	0.00	0.00
Paint/Appaloosa	0.00	0.00	0.00
Mixed	0.00	0.00	0.00
Steeplechase/Harness	0.00	0.00	0.00
OTW	383.79	0.00	383.79
Average Races Per Day			
Thoroughbred	9.46	0.00	9.46
Quarter Horse	0.00	0.00	0.00
Paint/Appaloosa	0.00	0.00	0.00
Mixed	0.00	0.00	0.00
Steeplechase/Harness	0.00	0.00	0.00
OTW	9.46	0.00	9.46
Average Wagered Per Race:	489.44	207 55	460.94
Thoroughbred Quarter Horse	489.44 348.15	397.55 204.91	460.94 318.50
Paint/Appaloosa	0.00	0.00	0.00
Mixed	223.84	190.10	209.83
Steeplechase/Harness	124.97	113.96	121.29
OTW	126.26	117.79	123.53
Average Races Per Day			
Thoroughbred	137.37	73.00	107.87
Quarter Horse	17.68	5.45	12.08
Paint/Appaloosa	0.00	0.00	0.00
Mixed	27.85	23.38	25.80
Steeplechase/Harness	20.74	12.33	16.88
OTW	203.63	114.16	162.63
Federal Income Tax Withheld	\$103,103.00	\$17,823.00	\$120,926.00
State Income Tax Withheld	\$23,298.00	\$4,025.00	\$27,323.00

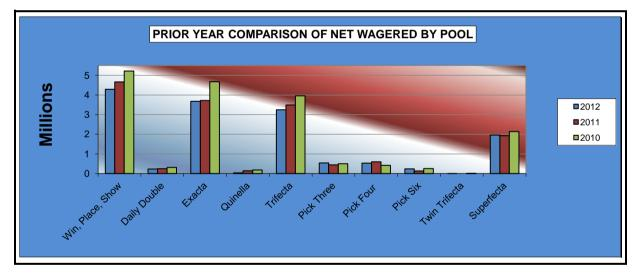
#### OKLAHOMA HORSE RACING COMMISSION STATISTICAL REPORT OF OPERATIONS REMINGTON PARK THOROUGHBRED RACE MEET PRIOR YEAR COMPARISON - DISTRIBUTION SUMMARY OF NET WAGERED AUGUST 10, 2012 THROUGH DECEMBER 9, 2012

	2012	2011	2010	2011 to 2012 Increase (Decrease)	% Change	2010 to 2011 increase (Decrease)	% Change
NET WAGERED	\$14,755,370.20	\$15,370,017.50	\$17,654,057.20	(\$614,647.30)	-4.00%	(\$2,284,039.70)	-12.94%
COMMISSIONS:							
Licensee	2,099,484.41	2,105,736.48	2,300,086.62	(6,252.07)	-0.30%	(194,350.14)	-8.45%
Purses	1,627,477.39	1,716,541.13	1,899,944.65	(89,063.74)	-5.19%	(183,403.52)	-9.65%
Host Track	420,853.78	421,061.17	448,901.08	(207.39)	-0.05%	(27,839.91)	-6.20%
State Tax	424,933.41	450,633.72	500,246.82	(25,700.31)	-5.70%	(49,613.10)	-9.92%
County Tax (See Note 4)	11,914.63	14,273.83	26,106.99	(2,359.20)	-16.53%	(11,833.16)	-45.33%
City Tax (See Note 4)	11,914.63	14,273.83	26,106.99	(2,359.20)	-16.53%	(11,833.16)	-45.33%
State Auditor	9,882.45	10,263.85	12,556.12	(381.40)	-3.72%	(2,292.27)	-18.26%
Breeding Development Fund							
Special Account	34,643.52	38,084.33	39,603.67	(3,440.81)	-9.03%	(1,519.34)	-3.84%
OTHERS:							
Breakage	64,269.74	69,645.96	77,988.86	(5,376.22)	-7.72%	(8,342.90)	-10.70%
Unclaimed Tickets	0.00	0.00	0.00	0.00	0.00%	0.00	0.00%
TOTAL COMMISSIONS AND	<b>A</b> / <b>B A B A A</b>	<b>A</b> . <b>A </b> .	<b>A</b> = <b>aa i = i i i aa</b>		o =00/		
OTHERS	\$4,705,373.96	\$4,840,514.30	\$5,331,541.80	(\$135,140.34)	-2.79%	(\$491,027.50)	-9.21%
TOTAL COMMISSIONS							
RECEIVED FROM GUEST							
FACILITIES	\$1,508,348.70	\$1,523,338.46	\$1.564.047.39	(\$14,989.76)	-0.98%	(\$40,708.93)	-2.60%
	÷,,,,,,,,,,,,,,,,,,,,,,,,,,,,,,,,,,,,,	÷.,=20,000110	¢ .,22 i,0 iii00	(1.1,000110)	0.0070	(+ .5,1 00100)	2.0070
NET PAID TO THE PUBLIC	\$11,558,344.94	\$12,052,841.66	\$13,886,562.79	(\$494,496.72)	-4.10%	(\$1,833,721.13)	-13.21%



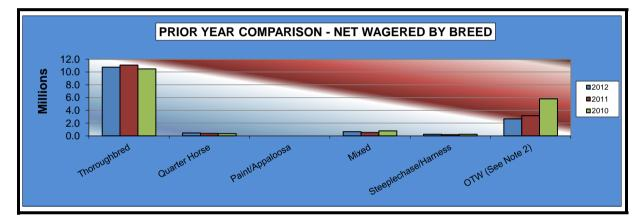
#### OKLAHOMA HORSE RACING COMMISSION STATISTICAL REPORT OF OPERATIONS REMINGTON PARK THOROUGHBRED RACE MEET PRIOR YEAR COMPARISON - NET WAGERED BY POOL AUGUST 10, 2012 THROUGH DECEMBER 9, 2012

	2012	2011	2010	2011 to 2012 Increase (Decrease)	% Change	2010 to 2011 increase (Decrease)	% Change
Win, Place, Show	\$4,286,946.00	\$4,661,191.00	\$5,214,377.00	(374,245.00)	-8.03%	(\$553,186.00)	<b>-10.6</b> 1%
Daily Double	233,323.00	244,075.00	309,129.00	(10,752.00)	-4.41%	(65,054.00)	-21.04%
Exacta	3,679,146.00	3,722,184.00	4,668,268.00	(43,038.00)	-1.16%	(946,084.00)	-20.27%
Quinella	34,713.00	145,657.00	181,920.00	(110,944.00)	-76.17%	(36,263.00)	-19.93%
Trifecta	3,249,676.20	3,494,048.00	3,954,100.50	(244,371.80)	-6.99%	(460,052.50)	-11.63%
Pick Three	538,490.50	442,149.00	499,032.00	96,341.50	21.79%	(56,883.00)	-11.40%
Pick Four	535,176.10	600,042.00	418,315.15	(64,865.90)	-10.81%	181,726.85	43.44%
Pick Five	0.00	0.00	0.00	0.00	0.00%	0.00	0.00%
Pick Six	240,741.60	131,165.00	257,718.25	109,576.60	83.54%	(126,553.25)	-49.11%
Other Multiple Pick	0.00	0.00	0.00	0.00	0.00%	0.00	0.00%
Twin Trifecta	319.00	0.00	14,663.10	319.00	100.00%	(14,663.10)	-100.00%
Superfecta	1,956,838.80	1,929,506.50	2,136,534.20	27,332.30	1.42%	(207,027.70)	-9.69%
NET WAGERED	\$14,755,370.20	\$15,370,017.50	\$17,654,057.20	(\$614.647)	-4.00%	(\$2,284,039.70)	-12.94%



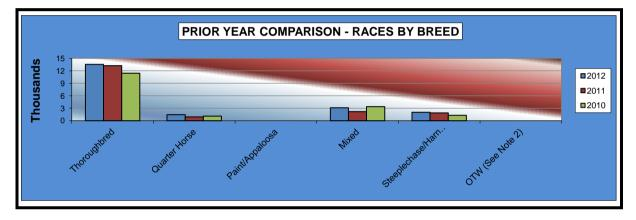
#### OKLAHOMA HORSE RACING COMMISSION STATISTICAL REPORT OF OPERATIONS REMINGTON PARK THOROUGHBRED RACE MEET PRIOR YEAR COMPARISON - NET WAGERED BY BREED AUGUST 10, 2012 THROUGH DECEMBER 9, 2012

	2012	2011	2010	2011 to 2012 Increase (Decrease)	% Change	2010 to 2011 increase (Decrease)	% Change
Thoroughbred	\$10,751,736.00	\$11,088,124.70	\$10,475,871.95	(\$336,388.70)	-3.03%	612,252.75	5.84%
Quarter Horse	461,499.80	371,802.00	349,392.30	89,697.80	24.13%	22,409.70	6.41%
Paint/Appaloosa	0.00	0.00	0.00	0.00	0.00%	0.00	0.00%
Mixed	649,629.70	531,416.50	785,718.00	118,213.20	22.24%	(254,301.50)	-32.37%
Steeplechase/Harness	245,727.60	206,712.70	241,519.70	39,014.90	18.87%	(34,807.00)	-14.41%
OTW (See Note 2)	2,646,777.10	3,171,961.60	5,801,555.25	(525,184.50)	-16.56%	(2629593.65)	-45.33%
NET WAGERED	\$14,755,370.20	\$15,370,017.50	\$17,654,057.20	(\$614,647.30)	-4.00%	(\$2,284,039.70)	-12.94%



#### OKLAHOMA HORSE RACING COMMISSION STATISTICAL REPORT OF OPERATIONS REMINGTON PARK THOROUGHBRED RACE MEET PRIOR YEAR COMPARISON - NUMBER OF RACES BY BREED AUGUST 10, 2012 THROUGH DECEMBER 9, 2012

	2012	2011	2010	2011 to 2012 Increase (Decrease)	% Change	2010 to 2011 increase (Decrease)	% Change
Thoroughbred	13,559	13,248	11,425	311	2.35%	1,823	15.96%
Quarter Horse	1,449	924	1,118	525	56.82%	(194)	-17.35%
Paint/Appaloosa	0	0	0	0	0.00%	0	0.00%
Mixed	3,096	2,199	3,394	897	40.79%	(1,195)	-35.21%
Steeplechase/Harness	2,026	1,860	1,315	166	8.92%	545	41.44%
OTW (See Note 2)	0	0	0	0	0.00%	0	0.00%
Number of Races	20,130	18,231	17,252	1,899	10.42%	979	5.67%



#### OKLAHOMA HORSE RACING COMMISSION STATISTICAL REPORT OF OPERATIONS REMINGTON PARK THOROUGHBRED RACE MEET PRIOR YEAR COMPARISON - STATISTICAL INFORMATION AUGUST 10, 2012 THROUGH DECEMBER 9, 2012

	2012	2011	2010	2011 to 2012 Increase	%	2010 to 2011 increase	%
	2012	2011	2010	(Decrease)	76 Change	(Decrease)	<sup>76</sup> Change
Net Wagered	\$14,755,370.20	\$15,370,017.50	\$17,654,057.20	(\$614,647.30)	-4.00%	(\$2,284,039.70)	-12.94%
Number of Race Days	122	115	115	7	6.09%	0	0.00%
Number of Live Days	67	67	67	0	0.00%	0	0.00%
Average Daily Handle	\$120,945.66	\$133,652.33	\$153,513.54	(\$12,706.67)	-9.51%	(\$19,861.21)	-12.94%
LIVE RACES Average Wagered Per Race:							
Thoroughbred	7,781.06	8,162.95	7,914.66	(381.89)	-4.68%	248.29	3.14%
Quarter Horse	0.00	0.00	0.00	0.00	0.00%		0.00%
Paint/Appaloosa	0.00	0.00	0.00	0.00	0.00%		0.00%
Mixed	0.00	0.00	0.00	0.00	0.00%		0.00%
Steeplechase/Harness	0.00	0.00	0.00	0.00	0.00%		0.00%
OTW	383.79	519.61	889.77	(135.82)	-26.14%	(370.16)	-41.60%
Average Races Per Day							
Thoroughbred	9.46	9.16	9.52	0.30	3.28%	(0.36)	-3.78%
Quarter Horse	0.00	0.00	0.00	0.00	0.00%		0.00%
Paint/Appaloosa	0.00	0.00	0.00	0.00	0.00%	0.00	0.00%
Mixed	0.00	0.00	0.00	0.00	0.00%	0.00	0.00%
Steeplechase/Harness	0.00	0.00	0.00	0.00	0.00%	0.00	0.00%
OTW	9.46	9.16	9.52	0.30	3.28%	(0.36)	-3.78%
SIMULCAST RACES							
Average Wagered Per Race:							
Thoroughbred	460.94	480.93	503.04	(19.99)	-4.16%	(22.11)	-4.40%
Quarter Horse	318.50	402.38	312.52	(83.88)	-20.85%	89.86	28.75%
Paint/Appaloosa	0.00	0.00	0.00	0.00	0.00%	0.00	0.00%
Mixed	209.83	241.66	231.50	(31.83)	-13.17%	10.16	4.39%
Steeplechase/Harness	121.29	111.14	183.67	10.15	9.13%	(72.53)	-39.49%
OTW	123.53	161.94	315.03	(38.41)	-23.72%	(153.09)	-48.59%
Average Races Per Day	407.07	400.00	00.00	(4.00)	4.0407	40.00	17 400/
Thoroughbred	107.87	109.86	93.80	(1.99)	-1.81%		17.12%
Quarter Horse	12.08	8.03	9.72	4.05	50.44%	( /	-17.39%
Paint/Appaloosa	0.00	0.00	0.00	0.00	0.00%	0.00	0.00%
Mixed Steepleebase/Hernese	25.80 16.88	19.12 16.17	29.51 11.43	6.68	34.94% 4.39%	(10.39) 4.74	-35.21% 41.47%
Steeplechase/Harness OTW	162.63	153.19	11.43	0.71 9.44	4.39%		41.47% 6.04%
	102.00	100.19	177.77	3.74	0.0070	0.72	0.0770
Federal Income Tax Withheld	\$120,926.00	\$13,104.00	\$21,957.00	\$107,822.00	822.82%	(\$8,853.00)	-40.32%
State Income Tax Withheld	\$27,323.00	\$2,960.00	\$4,959.00	\$24,363.00	823.07%	(\$1,999.00)	-40.31%

# ENDNOTES

### NOTE 1

Handle for guest facilities are not considered a part of the total net wagered. Intrastate guest commissions are also reported as a Host payment from another in-state racing facility.

### *Note* **2**

Wagers and number of races placed at OTW sites are not available by breed at this time.

### NOTE 3

2012 unclaimed tickets will be reported in the year-end report for all tracks.

### NOTE 4

City and County tax amounts represent both live and simulcast races.

### NOTE 5

Race day number totals and net wagered dollars are a compilation of on-track and OTW amounts. Therefore, care must be taken when interpreting and analyzing averages.

# (TERMS, HEADINGS, AND TITLES)

**APPALOOSA HORSE RACING** The form of horse racing in which each participating horse is an Appaloosa registered with the Appaloosa Horse Club or any successor organization and mounted by a Jockey.

**ARABIAN HORSE RACING** The form of horse racing in which each participating horse is an Arabian registered with the Arabian Horse Club Registry of America and approved by the Arabian Horse Racing Association of America or any successor organization, mounted by a Jockey, and engaged in races on the flat over a distance of not less than one-quarter (1/4) mile or more than four (4) miles.

**ATTENDANCE** Number of people at licensed Oklahoma wagering sites as reported by individual associations or fairs.

**BREEDING DEVELOPMENT FUND SPECIAL ACCOUNT (B.D.F.S.A.)** All monies received by the Commission for deposit in the fund as revenue received from commissions on exotic wagering as determined by Oklahoma Statutes.

**BREAKAGE** The odd cents by which the amount payable on each dollar wagered exceeds a multiple of ten cents.

**COMMISSIONS** Takeout or monies withheld from pari-mutuel wagering as prescribed by Oklahoma Statutes.

**EXOTIC POOLS** Means the total wagers under the pari-mutuel system on the finishing position of two or more horses on one race or on the finishing position on one or more horses for two or more races.

**GUEST FACILITY** An association authorized by the Commission to offer, sell, cash, redeem, or exchange pari-mutuel tickets on races being run at a host association.

*HOST TRACK* An association conducting a licensed pari-mutuel meeting from which authorized contests or entire performances are simulcast.

*INTERSTATE* Refers to between states, i.e. Wagering conducted by a betting system outside the State of Oklahoma on the results of one or more races running at an Oklahoma host association.

# (TERMS, HEADINGS, AND TITLES)

*INTRASTATE* Refers to within the State, i.e. the exchange of live racing programs between any Oklahoma racing associations for the purpose of wagering.

*LICENSEE* A pari-mutuel organization granted a license by the Oklahoma Horse Racing Commission to conduct pari-mutuel racing.

**LOCAL TAX (CITY/COUNTY)** Additional takeout designated for distribution to local municipalities. Local municipalities receive a distribution of total monies wagered at an off-track wagering facility as designated by law.

**NET PAID TO PUBLIC** Winnings from pari-mutuel wagers returned to the public.

**NET WAGERED** The Net Wagered column includes all common pool wagering accepted by Oklahoma organizational licenses on live and simulcast races.

**OFF-TRACK WAGERING (OTW)** Any organization licensee shall file with the Oklahoma Horse Racing Commission its plan to conduct pari-mutuel wagering at a facility or facilities located outside the organization licensee's racing enclosure.

**OKLAHOMA BRED PROGRAM** An accredited Oklahoma-Bred horse shall mean an Arabian, Appaloosa, Quarter, Paint, Pinto, Thoroughbred, and any other breed not otherwise specified in the Act, and which meets certain requirements.

**ON-TRACK** Refers to activity at the host track facility.

**PAINT HORSE RACING** The form of horse racing in which each participating horse is a Paint horse registered with the American Paint Horse Association or any successor organization and mounted by a Jockey.

**PARI-MUTUEL** A form of wagering on the outcome of horse races whereby wagers are placed into wagering pools; win, place, show, or other pools designating the finishing position of two or more horses in a race or races. When the outcome of the race or races has been declared official, wagers comprising each pool are distributed as winnings less the amounts retained as takeout: licensee, purses, host, etc.

# (TERMS, HEADINGS, AND TITLES)

**PARI-MUTUEL SYSTEM OF WAGERING** The form of wagering on the outcome of horse races in which those who wager, purchase tickets of various denominations on a horse or horses.

**PARI-MUTUEL TAX** Taxes of wagered retained by the State of Oklahoma from pari-mutuel wagering.

**PER CAPITA** Per capita, total wagers divided by total attendance.

**PINTO HORSE RACING** The form of horse racing in which each participating horse is a Pinto horse registered with the Pinto Horse Association of American, Inc., or any successor organization and mounted by a Jockey.

**PURSES** Portion of the takeout retained by horsemen from pari-mutuel wagering as determined by Oklahoma Statutes.

**QUARTER HORSE RACING** The form of horse racing in which each participating horse is a Quarter Horse registered with the American Quarter Horse Association or any successor organization, mounted by a Jockey, and engaged in a race on the flat.

**RACE DAY** A day during which horse races are conducted at a sanctioned track.

**RACE MEETING** The entire period of time not to exceed twenty (20) calendar days separating any race days for which an organization license has been granted to a person by the Commission to hold horse racing where a pari-mutuel system of wagering is conducted.

# (TERMS, HEADINGS, AND TITLES)

**SIMULCAST** Means audio-visual transmission of a race meeting to off-track betting systems for the purpose of accepting wagers on the results of horse racing events. This may include the transmission of pari-mutuel wagering odds, amounts wagered and the payoffs of such events, and other horse racing programming relating to the racehorses or participants.

*SIMULCAST DAYS* Day when the organization licensee is not conducting live racing, the licensee may accept wagers on the results of not more than six out-of-state full racing programs.

**STATE AUDITOR FEE** The State Auditor and Inspector receives one-tenth of one percent (1/10th of 1%) of total monies wagered at the racing enclosure on out-of-state simulcast races as well as OTW facilities on all races.

**THOROUGHBRED HORSE RACING** The form of horse racing in which each participating horse is a Thoroughbred horse registered with The Jockey Club or any successor organization, mounted by a Jockey, and engaged in races on the flat.

**UNCLAIMED TICKETS** Ticket must be cashed within sixty (60) days after its purchase. Any unclaimed proceeds will be deposited into the Oklahoma Breeding Development Fund Special Account on a calendar quarterly basis.

*WIN, PLACE, SHOW (WPS)* The total wagers under the pari-mutuel system on any horse in a particular race to finish first, second, or third.



OFFICE OF THE STATE AUDITOR AND INSPECTOR 2300 N. LINCOLN BOULEVARD, ROOM 100 OKLAHOMA CITY, OK 73105-4896

WWW.SAI.OK.GOV